

# 2014-2020 Rural Development Programme: Key facts & figures

## **MALTA**

Version 1 – January 2016

#### 1. General information

|   | Country                   | Malta       |  |  |
|---|---------------------------|-------------|--|--|
| Geographical Area                         | Region                    | 1           |  |  |
|   | Inhabitants (3)           | 0.3 million |  |  |
| Rural population (1)                      | % of total population (3) | 64.4 %      |  |  |
|   | Density - Inhab/km2 (7)   | 1 088       |  |  |
|   | Km2 (6)                   | 247.1       |  |  |
| Rural area (1)                            | % of total area (6)       | 78.2 %      |  |  |
| Agricultural area                         | Ha (2)                    | 11 450      |  |  |
| Total Utilised Agricultural<br>Area (UAA) | % of total territory (8)  | 36.2 %      |  |  |
| Total employment                          | People (5)                | 0.2 million |  |  |
| Rural employment (1)                      | % of total workforce (5)  | 5.7 %       |  |  |

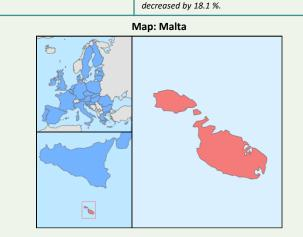
Data source: Malta 2014-2020 Rural Development Programme (RDP). Note: (1) OECD definition applies, including intermediate and predominantly rural regions; (2) 2010 data; (3) 2011 data; (4) 2011 data based on 2014 rural areas; (5) 2013 data; (6) 2014 data; (7) 2011, calculation based on 2014 total region territory data; (8) 2010, calculation based on 2014 total region territory data.





Planned total public expenditure: EUR 129 769 198

| Primary sector contribution to Gross Value Added (GVA) | % of total (5)               | 1.5 %  |
|--|------------------------------|--------|
| No of agricultural holdings                            | No (2)                       | 12 530 |
| Average farm size                                      | ha UAA/holding (2)           | 0.9    |
|  | Index 2000 = 100             | 81.9   |
| Farmland Birds Index (FBI)                             | From 2000 to 2013 the FBI me | -      |



#### **Examples of expected achievements**

- Almost 7 200 places will be made available in training courses. 18 projects will be supported to strengthen the link between agriculture, food and forestry sectors and research and the programme will implement the European Innovation Partnership.
- The RDP will support the start-up of 60 young farmers as well as investments and modernisation in more than 116 farms, with a specific emphasis on innovation as a means to increase competitiveness.
- The programme is expected to support 1 200 farms to participate in quality schemes. Furthermore, 1 500 agricultural holdings are expected to participate in the newly introduced risk management scheme.
- About 3 % of agricultural land will be under contracts to improve water management. The problem of water erosion will be tackled
  by placing 3 % of the agricultural land under management contracts combating soil erosion. Moreover 6 % of agricultural land will be
  under management contracts supporting biodiversity. 40 % of the allocated EAFRD amount will be used actions to restore, preserve
  and enhance ecosystems related to agriculture and forestry (Priority 4). 58 hectares of farmland will receive support to either
  convert or maintain organic farming.
- Malta aims to target 16 % of Livestock Units through investments in livestock management in order to reduce greenhouse gas and ammonia emissions from agriculture. The RDP will also pursue carbon conservation and sequestration on 5.3 % of the agricultural land.
- The whole rural population of Malta will be covered by Local Development Strategies (LDS), which will be developed by 3 LEADER Local Action Groups (LAGs).

#### **Examples of key challenges**

- Water supply and diffusing water pollution from agriculture are critical issues for Malta, both currently and for the future, particularly in the context of anticipated climate change and demographic pressures and challenges. The state of Malta's water resources is among the most stressed in the world.
- · Another critical point concerns Malta's heavy reliance on imported fuel for its energy needs.

Source: DG AGRI, Factsheet on 2014-2020 Rural Development Programme for Malta, November 2015 http://ec.europa.eu/agriculture/rural-development-2014-2020/country-files/mt/factsheet-malta\_en.pdf

<sup>\*</sup> European Agricultural Fund for Rural Development (EAFRD)

## 2. RDP focus areas: planned expenditure, measures and 2023 targets

This section illustrates each rural development priority (P) with a focus on: the indicative budget per Focus Area (FA) and its breakdown by selected measure; and the relation between the indicative planned total public expenditure and the expected 2023 targets set by the Managing Authority for each focus area. The target indicators identified with the country code (MT) are specific to the Malta Programme.

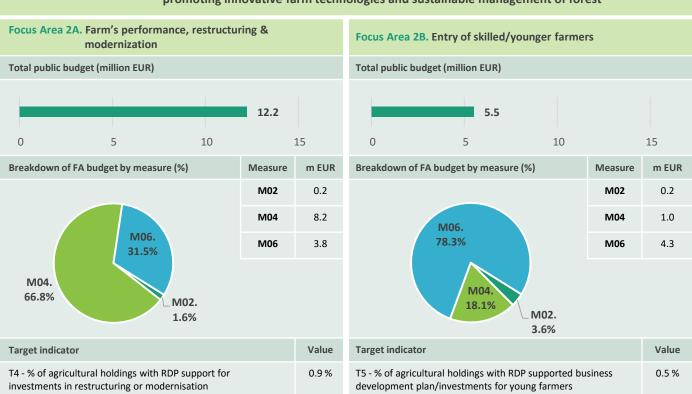
# P1 - Knowledge transfer & innovation: Fostering knowledge transfer and innovation in agriculture, forestry, and rural areas

Priority 1 is considered a cross-cutting priority: the budget under Priorities 2 - 6 contributes to the achievement of Priority 1 specific targets.

| Focus Area 1A. Innovation & cooperation   |        |
|---|--------|
| Target indicator  | Value  |
| T1 - % of expenditure under Articles 14, 15 and 35 of Regulation (EU) No 1305/2013 in relation to the total expenditure for the RDP | 19.8 % |
| Focus Area 1C. Lifelong learning & vocational training  |        |
| Target indicator  | Value  |
| T3 - Total number of participants trained under Article 14 of Regulation (EU) No 1305/2013  | 7 200  |

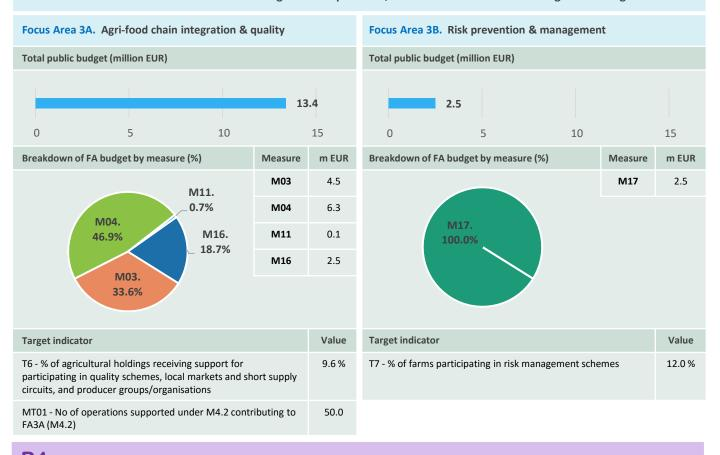
# Target indicator Value T2 - Total number of cooperation operations supported under the cooperation measure (Article 35 of Regulation (EU) No 1305/2013) (groups, networks/clusters, pilot projects...), of which: Nr of EIP operational groups to be supported (establishment and operation)

# P2 – Competitiveness: Enhancing farm viability and competitiveness of all types of agriculture in all regions and promoting innovative farm technologies and sustainable management of forest





# P3 – Food chain & risk management: Promoting food chain organisation, including processing and marketing of agricultural products, animal welfare and risk management in agriculture

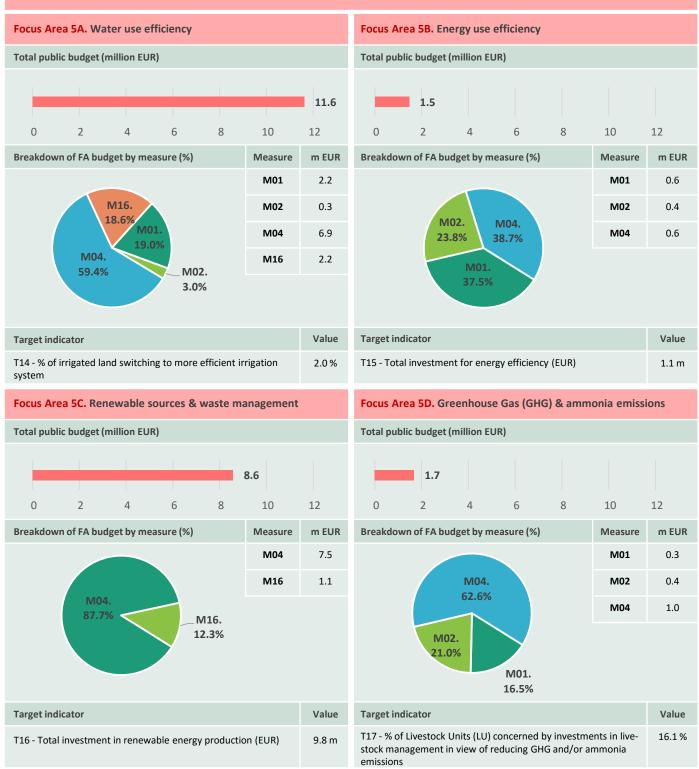


# P4 – Ecosystems management: Restoring, preserving and enhancing ecosystems related to agriculture and forestry

| Focus Areas  |       | Total public budget (million EUR)     |             |         |       |
|--|-------|---------------------------------------|-------------|---------|-------|
| <ul><li>4A. Biodiversity's restoration, preservation &amp; enhancement</li><li>4B. Water management</li><li>4C. Soil erosion &amp; soil management</li></ul> |       | 0 20                                  | 40          | 52.5    | 60    |
| Target indicator   | Value | Breakdown of FA budget by measure (%) |             | Measure | m EUR |
| T8 - % of forest/other wooded area under management  | 6.1 % | M11.                                  |             | M01     | 2.2   |
| contracts supporting biodiversity  |       | M10. 0.2%                             |             | M02     | 1.1   |
| T10 - % of agricultural land under management contracts to improve water management  | 3.0 % | 13.0% M13.                            |             | M04     | 19.2  |
| T12 0/ of parioultural land under management contracts   | 3.0 % | M08. 22.9%                            |             | M08     | 1.8   |
| T12 - % of agricultural land under management contracts to improve soil management and/or prevent soil erosion   | 3.0 % | 3.3% M16.                             |             | M10     | 6.8   |
|  |       | M04.                                  |             | M11     | 0.1   |
|  |       | 36.6%                                 | _M01.       | M13     | 12.0  |
|  |       | MC                                    | 4.2%<br>)2. | M16     | 9.3   |
|  |       | 2.0                                   | )%          |         |       |



# P5 - Resource efficiency & climate: Promoting resource efficiency and supporting the shift towards a low carbon and climate resilient economy in agriculture, food and forestry sectors



M06

M16

M01

0.3

3.9

1.0



#### P5 - Resource efficiency & climate: Promoting resource efficiency and supporting the shift towards a low carbon and climate resilient economy in agriculture, food and forestry sectors

#### P6 - Social inclusion & local development: Promoting social inclusion poverty reduction and economic development in rural areas


#### Focus Area 5E. Carbon conservation & sequestration

## Focus Area 6A. Diversification & job creation

Total public budget (million EUR)



Total public budget (million EUR)



M08

M10

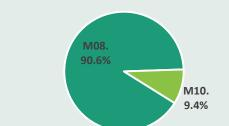
1.7

0.2

Value

5.3 %

|                   | 4.9                  |         |       |
|-------------------|----------------------|---------|-------|
| 0                 | 5                    |         | 10    |
| Breakdown of FA b | udget by measure (%) | Measure | m EUR |



| M06.<br>78.5% | M16.<br>21.5% |
|---------------|---------------|
|               |               |
|               |               |

Total public budget (million EUR)

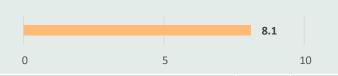
| Target indicator  |  |
|---|--|
| T19 - % of agricultural and forest land under management contracts contributing to carbon sequestration and |  |
| conservation  |  |

#### **Target indicator** Value T20 - Jobs created in supported projects 77.0

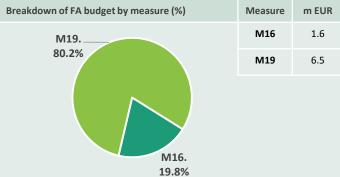
#### Focus Area 6B. Local development

#### Focus Area 6C. Information & communication technologies (ICT)

#### Total public budget (million EUR)







| 0.3            |                          |         |       |
|----------------|--------------------------|---------|-------|
| 0              | 5                        |         | 10    |
| Breakdown of F | FA budget by measure (%) | Measure | m EUR |

M01.

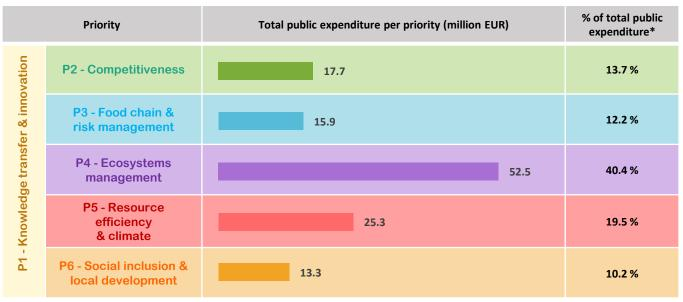
100.0%





## 3. Planned expenditure per priority

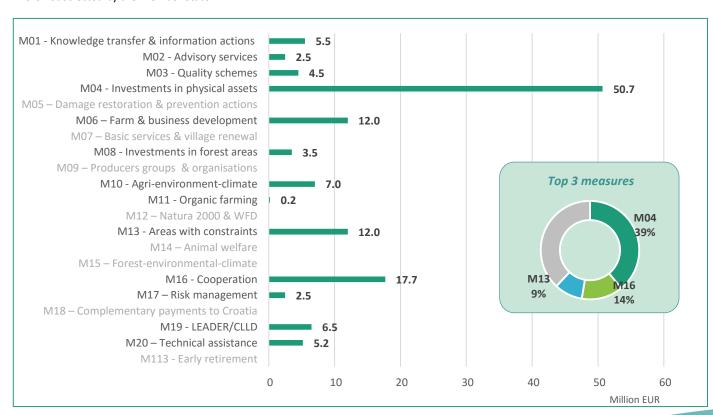
The following table shows how the planned total public expenditure (comprising the EAFRD support and the national contribution) is allocated between rural development priorities. Priority 1 is considered to be cross-cutting and no separate financial allocation is shown as the expenditure is distributed across other focus areas.



<sup>\*</sup> Figures do not add up to 100 % because the budget for technical assistance is not included. The budget for technical assistance is available in Section 4.

## 4. Planned expenditure per measure (million EUR)

The following chart shows the indicative planned total public expenditure per measure (comprising the EAFRD support and the national contribution). The measures illustrated in the chart are the complete list of measures selected within the RDP. Measures in color light gray were not selected by the Member State.



6

# 5. Choice of measures by priority and focus areas

The following chart shows which priorities and focus areas are selected in the RDP and the combination of measures used to address them. For each measure the budget breakdown per focus area is given. Priority 1 is considered to be cross-cutting and no separate financial allocation is shown as the expenditure is distributed across other focus areas. Expenditure under Priority 4 is programmed for the priority as a whole, not for individual focus areas.

| Priority                                       | tra                           | P1<br>nowled<br>ansfer<br>novatio     | &  | Com  | 22<br>peti-<br>ness                      | Food<br>& r<br>man                            | chain<br>risk<br>age-<br>ent      |   | P4<br>osyste<br>nagem |  | R                         |                            | P5<br>ce effic<br>climate                 |   | &  |  | P6<br>Social<br>sion &<br>/elopm | local   |       |                                      |
|--|-------------------------------|---------------------------------------|--|--|--|---|-----------------------------------|---|-----------------------|--|---------------------------|----------------------------|---|---|--|--|----------------------------------|---|-------|--------------------------------------|
| Focus Area                                     | 1A - Innovation & cooperation | 1B - Links with research & innovation | 1C - Lifelong learning & vocational training | 2A - Farm's performance, restructuring & modernisation | 2B – Entry of skilled/younger<br>farmers | 3A - Agri-food chain integration<br>& quality | 3B - Risk prevention & management | 4A – Biodiversity's restoration, preservation & enhancement | 4B - Water management | 4C - Soil erosion & soil<br>management | 5A - Water use efficiency | 5B - Energy use efficiency | 5C - Renewable sources & waste management | 5D - Greenhouse Gas & ammonia emissions | 5E - Carbon conservation & sequestration | 6A - Diversification & job<br>creation | 6B - Local development           | 6C – ICT - Information & communication technologies | Total | Planned expenditure<br>(million EUR) |
| M01 - Knowledge transfer & information actions |                               |                                       |  |  |  |   |                                   |   | 40%                   |  | 40%                       | 10%                        |   | 5%                                      |  |  |                                  | 5%  | 100%  | 5.5                                  |
| M02 - Advisory<br>services                     |                               |                                       |  | 8%   | 8%                                       |   |                                   |   | 42%                   |  | 14%                       | 14%                        |   | 14%                                     |  |  |                                  |   | 100%  | 2.5                                  |
| M03 - Quality<br>schemes                       |                               |                                       |  |  |  | 100%  |                                   |   |                       |  |                           |                            |   |   |  |  |                                  |   | 100%  | 4.5                                  |
| M04 - Investments in physical assets           |                               |                                       |  | 16%  | 2%                                       | 12%   |                                   |   | 38%                   |  | 14%                       | 1%                         | 15%                                       | 2%                                      |  |  |                                  |   | 100%  | 50.7                                 |
| M05 – Damage/restoration /prevention actions   |                               |                                       |  |  |  |   |                                   |   |                       |  |                           |                            |   |   |  |  |                                  |   |       |                                      |
| M06 – Farm & business<br>development           |                               |                                       |  | 32%  | 36%                                      |   |                                   |   |                       |  |                           |                            |   |   |  | 32%                                    |                                  |   | 100%  | 12.0                                 |
| M07 – Basic services<br>& village renewal      |                               |                                       |  |  |  |   |                                   |   |                       |  |                           |                            |   |   |  |  |                                  |   |       |                                      |
| M08 - Investments in forest areas              |                               |                                       |  |  |  |   |                                   |   | 50%                   |  |                           |                            |   |   | 50%                                      |  |                                  |   | 100%  | 3.5                                  |
| M09 – Producers groups<br>& organisations      |                               |                                       |  |  |  |   |                                   |   |                       |  |                           |                            |   |   |  |  |                                  |   |       |                                      |
| M10 - Agri-environment-<br>climate             |                               |                                       |  |  |  |   |                                   |   | 97%                   |  |                           |                            |   |   | 3%                                       |  |                                  |   | 100%  | 7.0                                  |
| M11 - Organic<br>farming                       |                               |                                       |  |  |  | 50%   |                                   |   | 50%                   |  |                           |                            |   |   |  |  |                                  |   | 100%  | 0.2                                  |
| M12 – Natura 2000<br>& WFD                     |                               |                                       |  |  |  |   |                                   |   |                       |  |                           |                            |   |   |  |  |                                  |   |       |                                      |
| M13 - Areas with constraints                   |                               |                                       |  |  |  |   |                                   |   | 100%                  |  |                           |                            |   |   |  |  |                                  |   | 100%  | 12.0                                 |
| M14 – Animal<br>welfare                        |                               |                                       |  |  |  |   |                                   |   |                       |  |                           |                            |   |   |  |  |                                  |   |       |                                      |
| M15 – Forest-<br>environmental-climate         |                               |                                       |  |  |  |   |                                   |   |                       |  |                           |                            |   |   |  |  |                                  |   |       |                                      |
| M16 - Cooperation                              |                               |                                       |  |  |  | 14%   |                                   |   | 53%                   |  | 12%                       |                            | 6%  |   |  | 6%                                     | 9%                               |   | 100%  | 17.7                                 |
| M17 – Risk management                          |                               |                                       |  |  |  |   | 100%                              |   |                       |  |                           |                            |   |   |  |  |                                  |   | 100%  | 2.5                                  |
| M18 – Complementary payments to Croatia        |                               |                                       |  |  |  |   |                                   |   |                       |  |                           |                            |   |   |  |  |                                  |   |       |                                      |
| M19 - LEADER/CLLD                              |                               |                                       |  |  |  |   |                                   |   |                       |  |                           |                            |   |   |  |  | 100%                             |   | 100%  | 6.5                                  |

## 6. Additional info

| Date of RDP approval                      | 24/11/2015  |
|---|---|
| Maltese National Rural<br>Network         | The Maltese National Rural Network <a href="https://secure2.gov.mt/mrra-ma/national-rural-network?">https://secure2.gov.mt/mrra-ma/national-rural-network?</a>  =1                    |
| Managing authority                        | Funds and Programmes Division within the Ministry for European Affairs and Implementation of the Electoral Manifesto (MEAIM)  |
| Paying agency                             | Agriculture and Rural Payments Agency (ARPA) within the Ministry for Sustainable Development, the Environment and Climate Change (MSDEC)  |
| Coordination body                         | Internal Audit and Investigations Department (IAID) within the Office of the Prime Minister (OPM)   |
| RDP country documents                     | http://ec.europa.eu/agriculture/rural-development-2014-2020/country-files/mt_en.htm   |
| National Partnership<br>Agreement summary | http://ec.europa.eu/contracts_grants/pa/partnership-agreement-malta-summary_en.pdf  |
| Partnership Agreement                     | http://eufunds.gov.mt/en/Information/Pages/EU-funds-for-Malta-2014-2020.aspx  |
| Rural Development<br>Regulation 2014-2020 | Regulation (EU) Nº 1305/2013 of the European Parliament and of the Council on support for rural development by the European Agricultural Fund for Rural Development (EAFRD) [PDF en ] |

**Source of information:** All data and the figures presented in this summary come from the European Commission approved version of the Malta 2014-2020 Rural Development Programme. The examples of expected achievements and key challenges on page 1 were retrieved from: DG AGRI, Factsheet on 2014-2020 Rural Development Programme for Malta, November 2015 year.

**Disclaimer:** This document aims to provide an accessible summary of selected RDP content. The information provided should not be considered a comprehensive account of the original RDP content.

Summary version: Version 1
Last updated: January 2016

Corresponding RDP: Malta 2014-2020 RDP, code 2014MT06RDNP001, version 1.2, approved 16/11/2014.



ENRD Contact Point
Rue de la Loi, 38 Boîte n.4 - 1040
Brussels, Belgium
Tel. +32 2 801 38 00
email: info@enrd.eu
website: http://enrd.ec.europa.eu/