2014-2020 Rural Development Programme: Key facts & figures

UNITED KINGDOM - ENGLAND

Version 1 – September 2015

1. General information

	Country	United Kingdom				
Geographical Area	Region	England				
Rural population (1) Rural area (1) Agricultural area Total Utilised Agricultural Area (UAA)	Inhabitants (3)	12.1 million				
	% of total population (3)	22.8 %				
	Density - Inhab/km2 (3)	158.5				
	Km2 (3)	76 400				
	% of total area (3)	57.5 %				
	На (4)	9.0 million				
	% of total territory (5)	67.8 %				
Forest and other	На (4)	1.3 million				
wooded land	% of total area (4)	10 %				
Total employment	People (2)	24.2 million				
Rural employment	% of total workforce (2)	0.3 %				

Data source: United Kingdom - England 2014-2020 Rural Development Programme (RDP).

Note: (1) OECD definition applies, including intermediate and predominantly rural regions;
(2) 2010 data; (3) 2012 data; (4) 2013 data; (5) 2013, based on 2012 total region territory data.



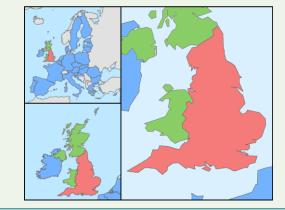
support for EU-28

National contribution: EUR 584 981 679 Planned total public expenditure: EUR 4 055 698 788

Primary sector contribution to Gross Value Added (GVA)	% of total (2)	0.6 %					
No of agricultural holdings	No (2)	105 500					
Average farm size	ha UAA/holding (2)	79.9					
High Nature Value farming	% of total UAA (n/a)	1.0 %					
	Index 2000 = 100	49.2					
Farmland Birds Index (FBI)	From 2000 to 2012 the FBI measuring the relative abundance of farmland bird species						

Map: United Kingdom - England

decreased by 50.8 %.



Examples of expected achievements

- Knowledge Transfer and Innovation will be addressed through training, advisory and co-operation measures with a target of 135 cooperation operations, particularly agri-environment-climate actions.
- Increasing the productivity and efficiency of farming and forestry will include helping farmers, forestry businesses and land managers to apply innovative practices, use new technologies, exchange knowledge and obtain advice and training. These actions will cover about 3 % of farms.
- The RDP will target biodiversity, water quality and flood management. The aim is to protect 2.5 million hectares of agricultural land through environmental land management targeted to specific biodiversity and water objectives. Funding will also be provided to plant 14 000 hectares of woodland.
- The RDP will support investment strategies developed at local level, support targeting the agri-food and tourism sectors, alongside support for new and existing rural businesses across a wider range of sectors. LEADER Local Development Strategies (LDS) implemented by 70 Local Action Groups (LAGs) will have a focus on supporting rural jobs and growth.

Examples of key challenges

- About 85 % of England's area is rural and 18 % of the total population lives in rural areas. The country faces many challenges regarding
 the environment and climate change.
- More than 40 % of priority habitats and over 30 % of priority species are in decline. Just over a third of grassland types are in serious decline. Diffuse water pollution from agriculture continues to affect the natural environment.
- There is a problem of low incomes in the livestock, pig and poultry sectors where more than 20 % of farms are losing money. In some sectors, farming is not commercially viable without subsidies.
- The average age of farmers is relatively high (median age of 59). There is a lack of young people entering the industry.
- The lack of a skilled workforce is a barrier to growth for rural firms. Limited access to superfast broadband remains a challenge for both businesses and households.

Source: DG AGRI, Factsheet on 2014-2020 Rural Development Programme of England (United Kingdom), February 2015. http://ec.europa.eu/agriculture/rural-development-2014-2020/country-files/uk/factsheet-england.england.engl

^{*} European Agricultural Fund for Rural Development (EAFRD)

2. RDP focus areas: planned expenditure, measures and 2023 targets

This section illustrates each rural development priority (P) with a focus on: the indicative budget per Focus Area (FA) and its breakdown by selected measure; and the relation between the indicative planned total public expenditure and the expected 2023 targets set by the Managing Authority for each focus area. The target indicators identified with the country code (UK_ENG) are specific to the United Kingdom – England Programme.

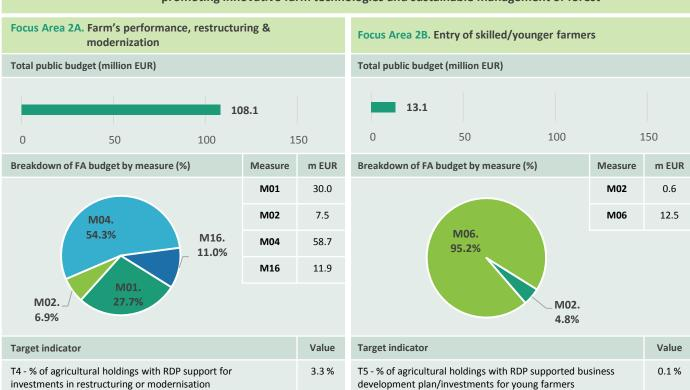
P1 - Knowledge transfer & innovation: Fostering knowledge transfer and innovation in agriculture, forestry, and rural areas

Priority 1 is considered a cross-cutting priority: the budget under Priorities 2 - 6 contributes to the achievement of Priority 1 targets.

Focus Area 1A. Innovation & cooperation					
Target indicator	Value				
T1 - % of expenditure under Articles 14, 15 and 35 of Regulation (EU) No 1305/2013 in relation to the total expenditure for the RDP	4.4%				
Focus Area 1C. Lifelong learning & vocational training					
Target indicator	Value				
T3 - Total number of participants trained under Article 14 of Regulation (EU) No 1305/2013	123 255				

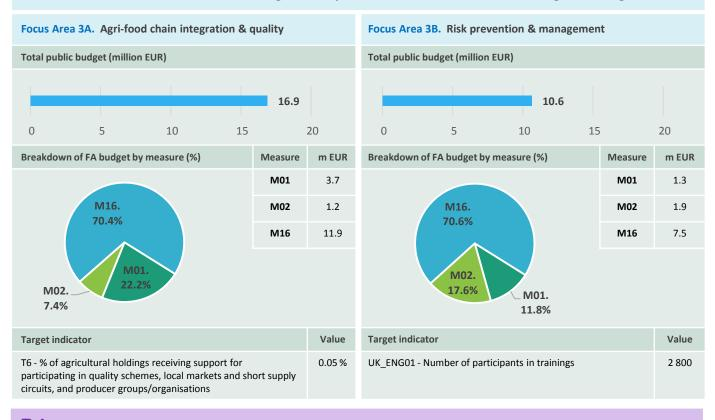
Target indicator T2 - Total number of cooperation operations supported under the cooperation measure (Article 35 of Regulation (EU) No 1305/2013) (groups, networks/clusters, pilot projects...), of which: Nr of EIP operational groups to be supported (establishment and operation)

P2 – Competitiveness: Enhancing farm viability and competitiveness of all types of agriculture in all regions and promoting innovative farm technologies and sustainable management of forest

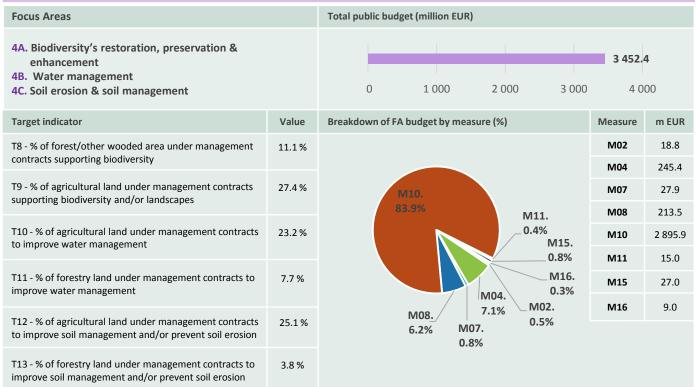




P3 – Food chain & risk management: Promoting food chain organisation, including processing and marketing of agricultural products, animal welfare and risk management in agriculture

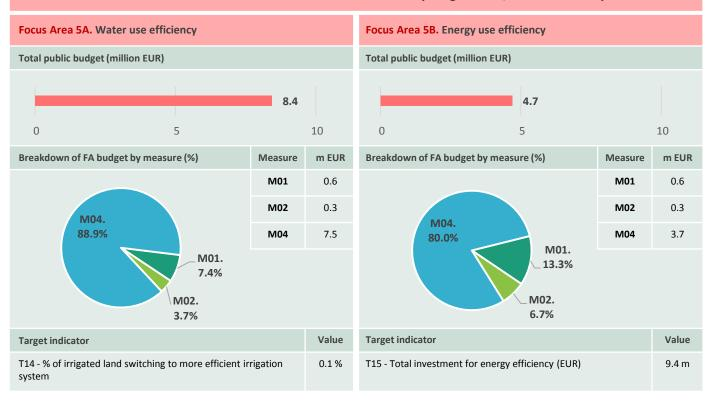


P4 – Ecosystems management: Restoring, preserving and enhancing ecosystems related to agriculture and forestry





P5 - Resource efficiency & climate: Promoting resource efficiency and supporting the shift towards a low carbon and climate resilient economy in agriculture, food and forestry sectors



Focus Area 5C. Renewable sources & waste management Total public budget (million EUR) 0 Breakdo

		9.7	4.7		
5		10	0 5		10
down of FA budget by measure (%)	Measure	m EUR	Breakdown of FA budget by measure (%) Me	easure	m EUR
	M01	0.6	N	M01	0.6
M08.	M02 0.3			M02	0.3
51.6%	M04	3.7	80.0%	M04	3.7
M04. 6.5% M02. 3.2%	M08	5.0	M01. 13.3% M02. 6.7%		
indicator		Value	Target indicator		Value
otal investment in renewable energy production	on (EUR)	21.9 m	T17 - % of Livestock Units (LU) concerned by investments in stock management in view of reducing GHG and/or ammor emissions		0.3 %

Focus Area 5D. Greenhouse Gas (GHG) & ammonia emissions

Total public budget (million EUR)

150

M01

M02

M07

M16

m EUR

30.0

14.4

39.3

12.5

Value

1210

1.0 %



Target indicator

Technologies)

T24 - % of rural population benefiting from new or improved

services/infrastructures (Information Communication

P6 - Social inclusion & local development: Promoting social inclusion poverty reduction and economic

development in rural areas Focus Area 6A. Diversification & job creation Focus Area 6B. Local development Total public budget (million EUR) Total public budget (million EUR) 279.2 96.2 0 100 200 300 0 50 100 Breakdown of FA budget by measure (%) Measure m EUR Breakdown of FA budget by measure (%) Measure M06 93.1 M16 12.5 M19. M07. 62.2% 40.9% M19 173.5 M02. M16. 14.9% 13.0% M16. **33.4**% 4.5% **Target indicator** Value **Target indicator** UK_ENG01 - Jobs created in supported projects (LEADER) 2 675 UK_ENG02b - Jobs created in supported projects (Non-LEADER) T22 - % of rural population benefiting from improved UK_ENG02a - Jobs created in supported projects (Non-LEADER) 2 865 services/infrastructures UK_ENG03 - % of population in LEADER LAG 15.4 % Focus Area 6B. Local development Total public budget (million EUR) 19.4 0 50 100 150 Breakdown of FA budget by measure (%) Measure m EUR M07 19.4 M07

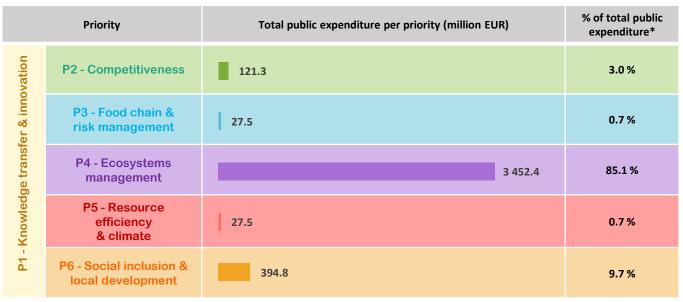
UK-England

Value

0.5 %

3. Planned expenditure per priority

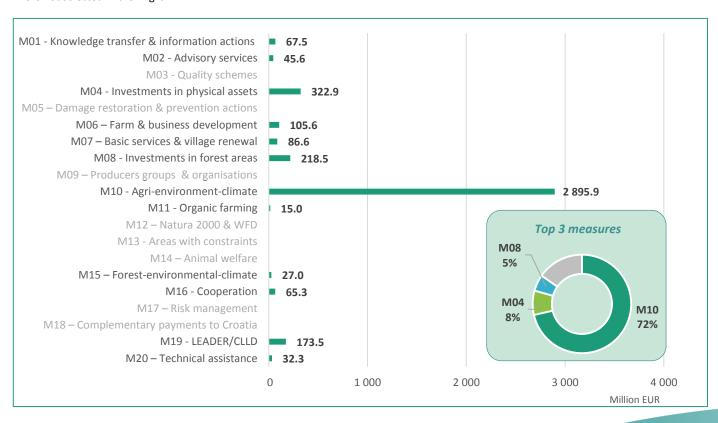
The following table shows how the planned total public expenditure (comprising the EAFRD support and the national contribution) is allocated between rural development priorities. Priority 1 is considered to be cross-cutting and no separate financial allocation is shown as the expenditure is distributed across other focus areas.



^{*} Figures do not add up to 100 % because the budget for technical assistance is not included. The budget for technical assistance is available in Section 4.

4. Planned expenditure per measure (million EUR)

The following chart shows the indicative planned total public expenditure per measure (comprising the EAFRD support and the national contribution). The measures illustrated in the chart are the complete list of measures selected within the RDP. Measures in color light gray were not selected in the English RDP.



5. Choice of measures by priority and focus areas

The following chart shows which priorities and focus areas are selected in the RDP and the combination of measures used to address them. For each measure the budget breakdown per focus area is given. Priority 1 is considered to be cross-cutting and no separate financial allocation is shown as the expenditure is distributed across other focus areas. Expenditure under Priority 4 is programmed for the priority as a whole, not for individual focus areas.

Priority	tr	P1 nowled ansfer inovati	&	P Com tiver	peti-	Food & r man	3 chain isk age- ent	P4 Ecosystems management		P5 Resource efficiency & climate				P6 Social inclusion & local development						
Focus Area	1A - Innovation & cooperation	1B - Links with research & innovation	1C - Lifelong learning & vocational training	2A - Farm's performance, restructuring & modernisation	2B – Entry of skilled/younger farmers	3A - Agri-food chain integration & quality	3B - Risk prevention & management	4A – Biodiversity's restoration, preservation & enhancement	4B - Water management	4C - Soil erosion & soil management	5A - Water use efficiency	5B - Energy use efficiency	5C - Renewable sources & wastes management	5D - Greenhouse gas & ammonia emissions	5E - Carbon conservation & sequestration	6A - Diversification & job creation	6B - Local development	6C – ICT - Information & communication technologies	Total	Planned expenditure (million EUR)
M01 - Knowledge transfer & information actions				44%		6%	2%				1%	1%	1%	1%			44%		100%	67.5
M02 - Advisory services				16%	1%	3%	4%		41%		1%	1%	1%	1%			31%		100%	45.6
M03 - Quality schemes																				
M04 - Investments in physical assets				18%					76%		2%	1%	1%	1%					100%	322.9
M05 – Damage/restoration /prevention actions																				
M06 – Farm & business development					12%											88%			100%	105.6
M07 – Basic services & village renewal									32%								45%	22%	100%	86.6
M08 - Investments in forest areas									98%				2%						100%	218.5
M09 – Producers groups & organisations																				
M10 - Agri-environment- climate									100%										100%	2898.9
M11 - Organic farming									100%										100%	15.0
M12 – Natura 2000 & Water Framework Directive																				
M13 - Areas with constraints																				
M14 – Animal welfare																				
M15 – Forest- environmental-climate									100%										100%	27.0
M16 - Cooperation				18%	18%		12%		14%							19%	19%		100%	65.2
M17 – Risk management																				
M18 – Complementary payments to Croatia																				
M19 - LEADER/CLLD																	100%		100%	173.5

6. Additional info

Date of RDP approval	13/02/2015
UK-England National Rural Network	Rural Development Programme for England Network https://www.gov.uk/government/organisations/rural-development-programme-for-england-network
Managing authority	Department for Environment, Food and Rural Affairs
Paying agency	Rural Payments Agency
Coordination body	UK Co-ordinating Body
RDP country documents	http://ec.europa.eu/agriculture/rural-development-2014-2020/country-files/uk_en.htm
National Partnership Agreement summary	http://ec.europa.eu/contracts_grants/pa/partnership-agreement-united-kingdom-summary_en.pdf
Partnership Agreement	https://www.gov.uk/government/publications/european-structural-and-investment-funds-uk-proposals
Rural Development Regulation 2014-2020	Regulation (EU) Nº 1305/2013 of the European Parliament and of the Council on support for rural development by the European Agricultural Fund for Rural Development (EAFRD) [PDF en]

Source of information: All data and the figures presented in this summary come from the European Commission approved version of the United Kingdom - England 2014-2020 Rural Development Programme. The examples of expected achievements and key challenges on page 1 were retrieved from: DG AGRI, *Factsheet on 2014-2020 Rural Development Programme of England (United Kingdom)*, February 2015.

Disclaimer: This document aims to provide an accessible summary of selected RDP content. The information provided should not be considered a comprehensive account of the original RDP content.

Summary version: Version 1
Last updated: September 2015

Corresponding RDP: UK - England 2014-2020 RDP, code 2014UK06RDRP001, version 1.2, approved 13/02/2015.



ENRD Contact Point
Rue de la Loi, 38 Boîte n.4 - 1040
Brussels, Belgium
Tel. +32 2 801 38 00
email: info@enrd.eu
website: http://enrd.ec.europa.eu/